29-25 Poncho

© Pierrot Yarns (Gosyo Co., Ltd.). Translation by Linda Lanz.



Materials

- Pierrot Yarns Saratto UV [60% acrylic, 40% cotton; 79 yds/72m per 1.06 oz./30g skein];
 - ladies' size: color #2 milk; 5 skeins [130g]
 - girls' size: color #4 iris; 4 skeins [100g]
- 3.5mm (US E) crochet hook or size necessary to achieve gauge

Gauge

Gauge measured in a swatch 10cm/4" square.

- double crochet (US): 12 sts and 5 rows
- pattern stitch: 16.5 sts and 5 rows

Finished measurements

- ladies' size: length 40cm/15.75"
- girls' size: length 34cm/13.39"

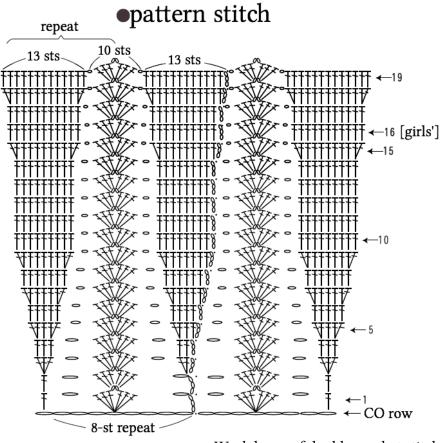
Crochet Tips

Body (ladies' size): Chain 64 to cast on and work in the round. For round 1, ch3 as turning post, and work stitches into both top loop *and* bottom loop of chain. While decreasing according to chart, work in pattern stitch.

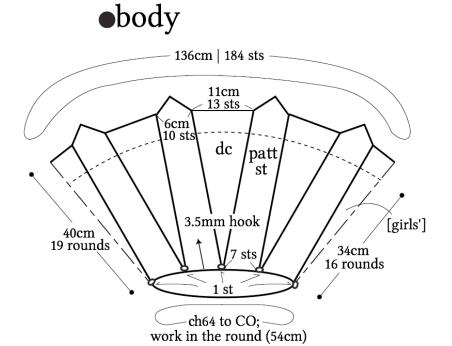
Collar (ladies' size): Working stitches into foundation chain of body, crochet collar.

Girls' size: Crochet as for ladies' size, stopping after round 16 of body.

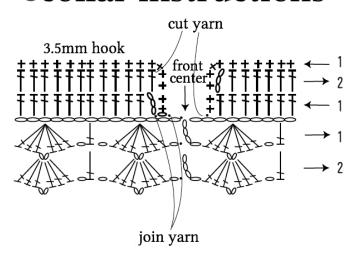
Abbreviations: ch = chain; CO = cast on; dc = double crochet (US); patt st = pattern stitch; sc = single crochet (US); st(s) = stitch(es)



 $\ensuremath{\text{\#}}$ Work bases of double crochet stitches and pattern stitch somewhat loosely.



•collar instructions



•collar

